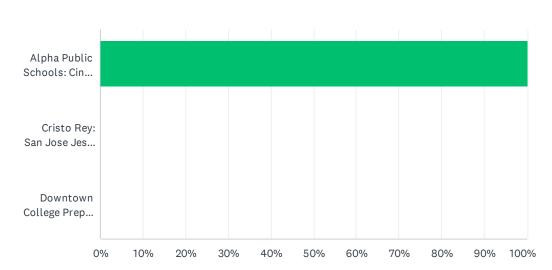
Q1 What school do you attend?

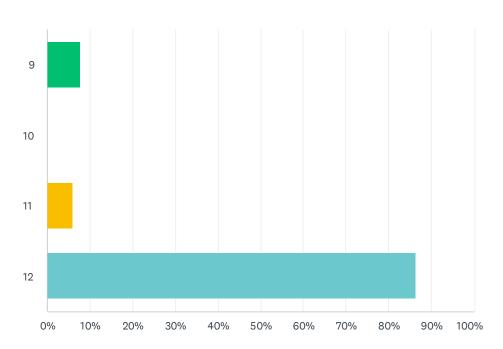
Answered: 117 Skipped: 0



ANSWER CHOICES	RESPONSES	
Alpha Public Schools: Cindy Avitia High School	100.00%	117
Cristo Rey: San Jose Jesuit High School	0.00%	0
Downtown College Prep: El Primero High School	0.00%	0
TOTAL		117

Q2 What grade are you in?

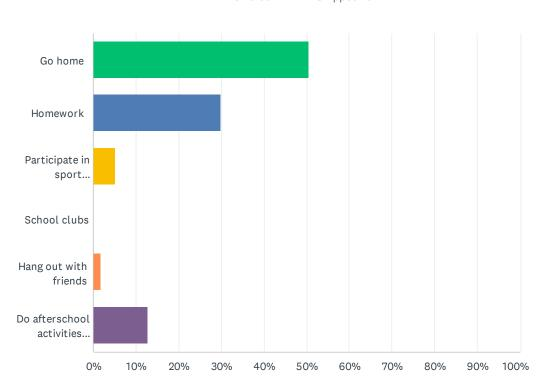
Answered: 117 Skipped: 0



ANSWER CHOICES	RESPONSES	
9	7.69%	9
10	0.00%	0
11	5.98%	7
12	86.32%	101
TOTAL		117

Q3 What do you do most days after school?

Answered: 117 Skipped: 0



ANSWER CHOICES	RESPONS	SES
Go home	50.43%	59
Homework	29.91%	35
Participate in sport teams/leagues	5.13%	6
School clubs	0.00%	0
Hang out with friends	1.71%	2
Do afterschool activities (art, music, robotics, tutoring, dance, karate, fitness, community service, etc.)	12.82%	15
TOTAL		117

Q4 If you currently participate in any afterschool activities, how often do you participate?

I don't participate ...

2-3 times per week

A few times per month

1 time per week

4-5 times per week

0%

10%

20%

30%

40%

50%

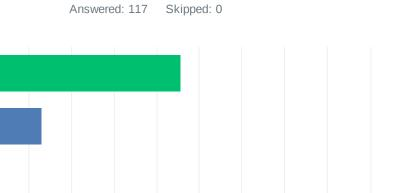
60%

70%

80%

90%

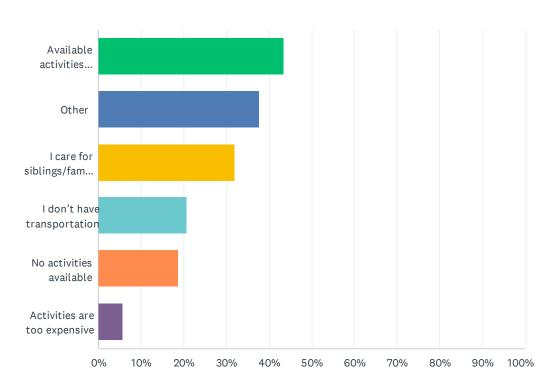
100%



ANSWER CHOICES	RESPONSES	
I don't participate in afterschool activities	55.56%	65
2-3 times per week	23.08%	27
A few times per month	10.26%	12
1 time per week	5.98%	7
4-5 times per week	5.13%	6
TOTAL		117

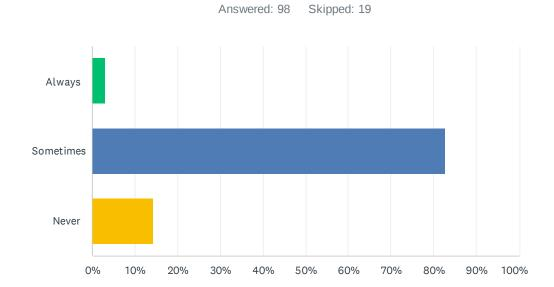
Q5 If you do not participate in afterschool activities, please indicate the reason(s) why: (check all that apply)





ANSWER CHOICES	RESPONSES	RESPONSES	
Available activities don't interest me	43.40%	23	
Other	37.74%	20	
I care for siblings/family member(s)	32.08%	17	
I don't have transportation	20.75%	11	
No activities available	18.87%	10	
Activities are too expensive	5.66%	3	
Total Respondents: 53			

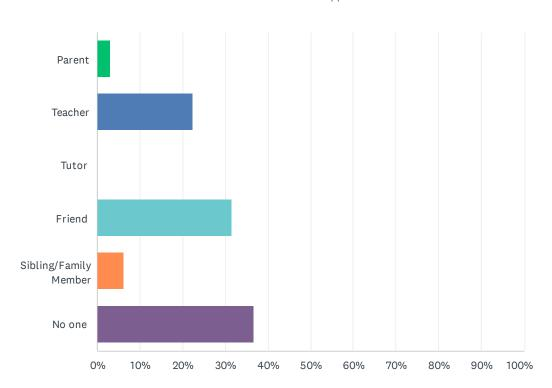
Q6 How often do you need help completing your homework?



ANSWER CHOICES	RESPONSES	
Always	3.06%	3
Sometimes	82.65%	81
Never	14.29%	14
TOTAL		98

Q7 Who usually helps you complete your homework?

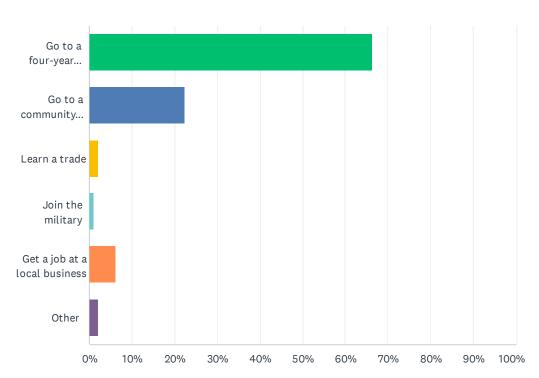




ANSWER CHOICES	RESPONSES	
Parent	3.06%	3
Teacher	22.45%	22
Tutor	0.00%	0
Friend	31.63%	31
Sibling/Family Member	6.12%	6
No one	36.73%	36
TOTAL		98

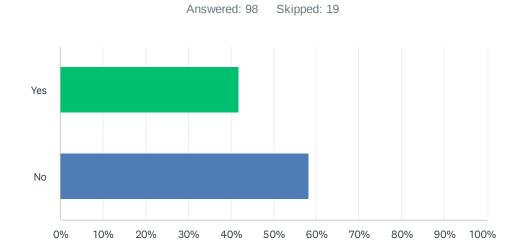
Q8 At this time, what do you plan to do after you graduate from high school?





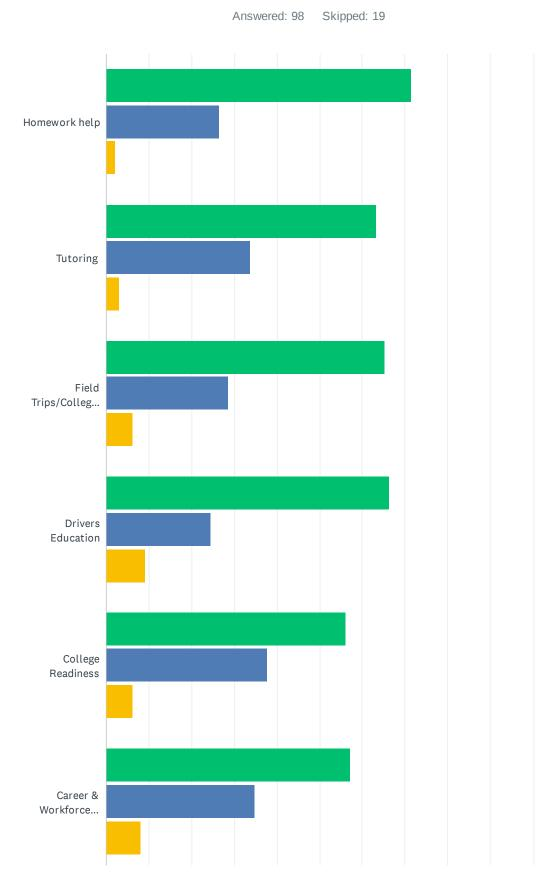
ANSWER CHOICES	RESPONSES	
Go to a four-year college	66.33%	65
Go to a community college	22.45%	22
Learn a trade	2.04%	2
Join the military	1.02%	1
Get a job at a local business	6.12%	6
Other	2.04%	2
TOTAL		98

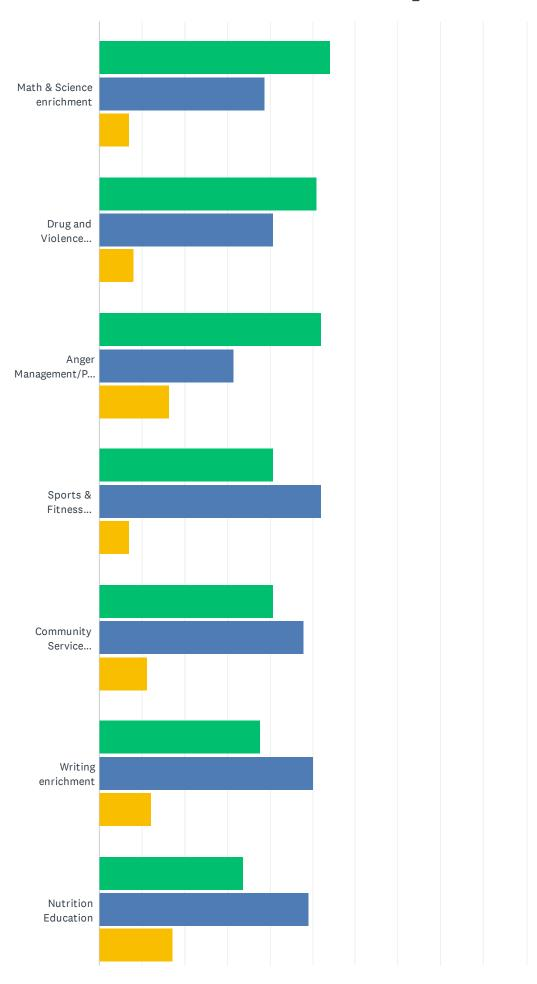
Q9 Have you ever been bullied at your school, or witnessed someone else getting bullied?



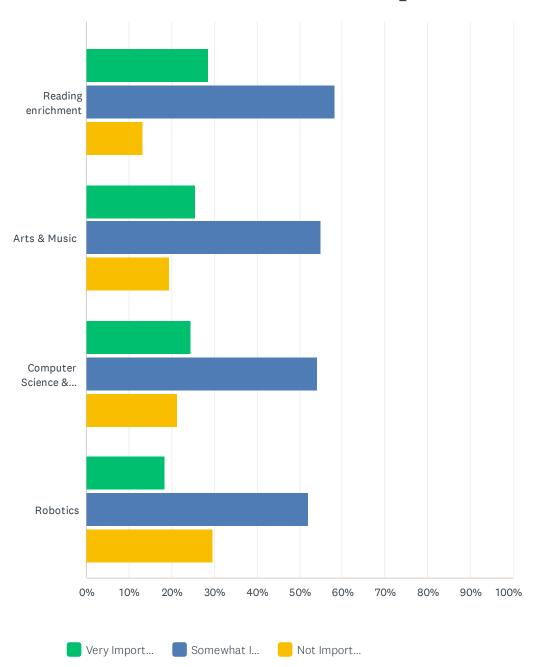
ANSWER CHOICES	RESPONSES	
Yes	41.84%	41
No	58.16%	57
TOTAL		98

Q10 How important are the following student services/activities for an afterschool program?





2021 21st CCLC (ASSETS) Needs Assessment_Student



2021 21st CCLC (ASSETS) Needs Assessment_Student

	VERY IMPORTANT	SOMEWHAT IMPORTANT	NOT IMPORTANT	TOTAL	WEIGHTED AVERAGE
Homework help	71.43% 70	26.53% 26	2.04%	98	1.69
Tutoring	63.27% 62	33.67% 33	3.06%	98	1.60
Field Trips/College Tours	65.31% 64	28.57% 28	6.12% 6	98	1.59
Drivers Education	66.33% 65	24.49% 24	9.18%	98	1.57
College Readiness	56.12% 55	37.76% 37	6.12% 6	98	1.50
Career & Workforce Readiness	57.14% 56	34.69% 34	8.16% 8	98	1.49
Math & Science enrichment	54.08% 53	38.78% 38	7.14% 7	98	1.47
Drug and Violence Prevention	51.02% 50	40.82% 40	8.16% 8	98	1.43
Anger Management/Positive Thinking	52.04% 51	31.63% 31	16.33% 16	98	1.36
Sports & Fitness Activities	40.82% 40	52.04% 51	7.14% 7	98	1.34
Community Service Projects	40.82% 40	47.96% 47	11.22% 11	98	1.30
Writing enrichment	37.76% 37	50.00% 49	12.24% 12	98	1.26
Nutrition Education	33.67% 33	48.98% 48	17.35% 17	98	1.16
Reading enrichment	28.57% 28	58.16% 57	13.27% 13	98	1.15
Arts & Music	25.51% 25	55.10% 54	19.39% 19	98	1.06
Computer Science & Coding	24.49% 24	54.08% 53	21.43% 21	98	1.03
Robotics	18.37% 18	52.04% 51	29.59% 29	98	0.89

Q11 If you have any ideas on what would make a fun afterschool program, please share it here:

Answered: 51 Skipped: 66